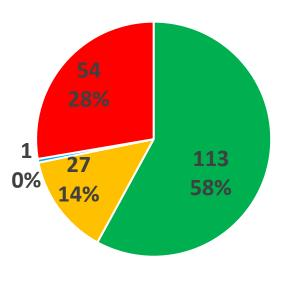


Arms Trade Treaty: Status of Participation



General Overview

	No.
States Parties	113
Signed and ratified	97
Signed and approved	2
Signed and accepted	3
Acceded	11
Signatory States	28
States that have signed but not ratified, approved, or accepted	27
States that have signed but indicated they <u>do not intend to</u> <u>become a party</u> to the Treaty	1
States that have <u>not joined</u>	54

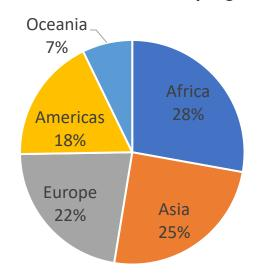


■ States Parties ■ Signatories ■ No intent ■ Not joined

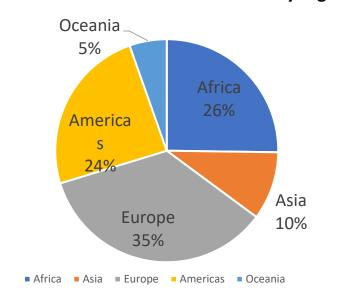


Distribution of States

Distribution of States by region

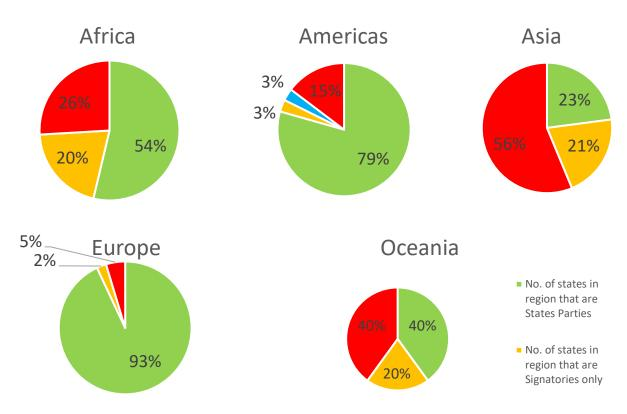


Distribution of ATT States Parties by region





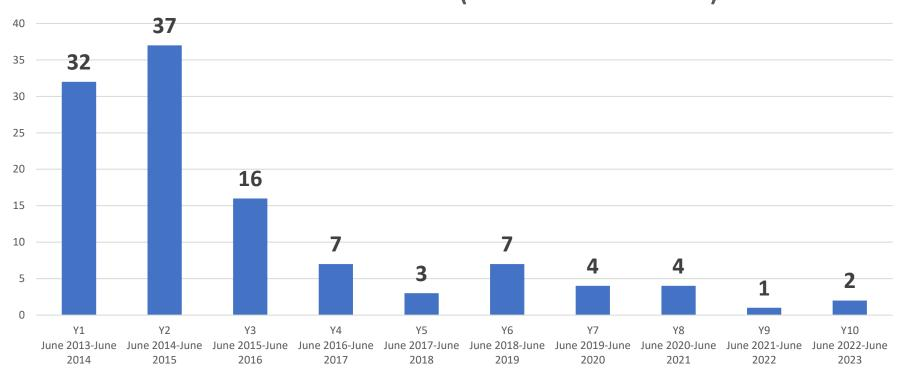
Regional overview





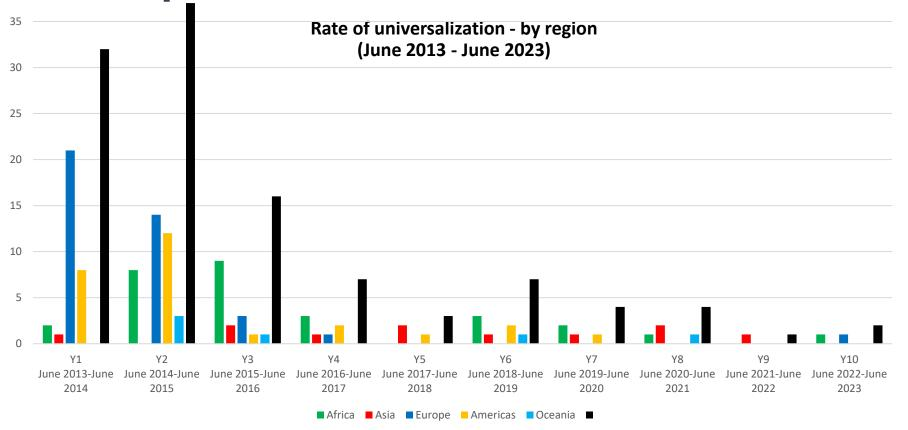
Participation rates

Rate of universalization (June 2013 - June 2023)





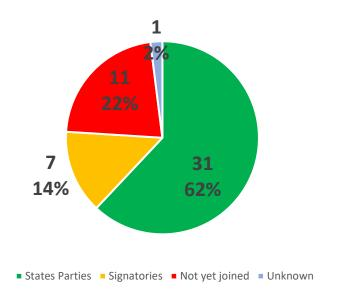




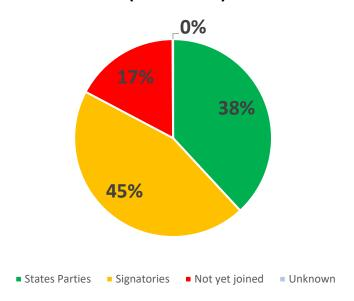


ATT Participation by Top Exporters

% of Top 50 Arms EXPORTERS (2018-2022) (by number of ATT States Parties & Signatories)*



% of Global Arms Trade Captured by Top 50 Arms EXPORTERS (2018-2022)*

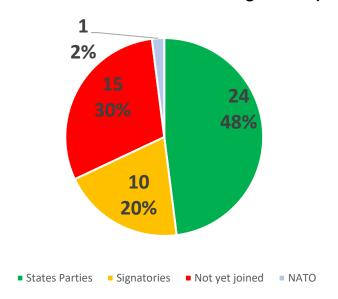


^{*&}lt;u>Source:</u> SIPRI Arms Transfers Database / Top list trend-indicator value tables (<u>https://www.sipri.org/databases/armstransfers</u>)

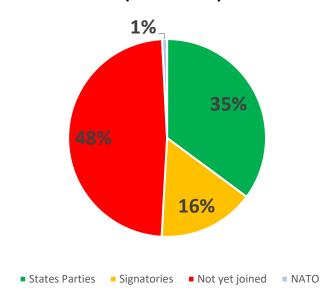


ATT Participation by Top Importers

% of Top 50 Arms IMPORTERS (2018-2022) (by number of ATT States Parties & Signatories)*



% of Global Arms Trade Captured by Top 50 Arms IMPORTERS (2018-2022)*



^{*&}lt;u>Source:</u> SIPRI Arms Transfers Database / Top list trend-indicator value tables (<u>https://www.sipri.org/databases/armstransfers</u>)



End